# CESIFO WORKING PAPERS

10515 2023

June 2023

### How Culture Shapes Choices Related to Fertility and Mortality: Causal Evidence at the Swiss Language Border

Lisa Faessler, Rafael Lalive, Charles Efferson



#### **Impressum:**

**CESifo Working Papers** 

ISSN 2364-1428 (electronic version)

Publisher and distributor: Munich Society for the Promotion of Economic Research - CESifo

GmbH

The international platform of Ludwigs-Maximilians University's Center for Economic Studies and the ifo Institute

Poschingerstr. 5, 81679 Munich, Germany

Telephone +49 (0)89 2180-2740, Telefax +49 (0)89 2180-17845, email office@cesifo.de

Editor: Clemens Fuest

https://www.cesifo.org/en/wp

An electronic version of the paper may be downloaded

from the SSRN website: <a href="https://www.SSRN.com">www.SSRN.com</a>from the RePEc website: <a href="https://www.RePEc.org">www.RePEc.org</a>

· from the CESifo website: <a href="https://www.cesifo.org/en/wp">https://www.cesifo.org/en/wp</a>

## How Culture Shapes Choices Related to Fertility and Mortality: Causal Evidence at the Swiss Language Border

#### **Abstract**

Results from cultural evolutionary theory often suggest that social learning can lead cultural groups to differ markedly in the same environment. Put differently, cultural evolutionary processes can in principle stabilise behavioural differences between groups, which in turn could lead selection pressures to vary across cultural groups. Separating the effects of culture from other confounds, however, is often a daunting, sometimes intractable challenge for the working empiricist. To meet this challenge, we exploit a cultural border dividing Switzerland in ways that are independent of institutional, environmental, and genetic variation. Using a regression discontinuity design, we estimate discontinuities at the border in terms of preferences related to fertility and mortality, the two basic components of genetic fitness. We specifically select six referenda related to health and fertility and analyse differences in the proportion of yes votes across municipalities on the two sides of the border. Our results show multiple discontinuities and thus indicate a potential role of culture to shape preferences and choices related to individual health and fertility. These findings further suggest that at least one of the two groups, in order to uphold its cultural values, has supported policies that could impose fitness costs on individuals in the group.

JEL-Codes: Z100, Z130, D720, I180.

Keywords: gene-culture coevolution, cultural evolution, social learning, cultural variation, fitness, cultural border, regression discontinuity design.

Lisa Faessler
Faculty of Business and Economics
University of Lausanne / Switzerland
lisa.faessler@unil.ch

Rafael Lalive Faculty of Business and Economics University of Lausanne / Switzerland rafael.lalive@unil.ch

Charles Efferson
Faculty of Business and Economics
University of Lausanne / Switzerland
charles.efferson@uni.ch

June 13, 2023

For their helpful comments, we thank seminar participants at the Institute for Advanced Study in Toulouse, the University College London, and the Universities of Aarhus, Amsterdam, and Lausanne. CE would like to thank the Swiss National Science Foundation for support (Grant Nr. 100018\_185417).

#### 1 Introduction

Gene-culture coevolutionary theory argues that human populations are subject to two evolutionary processes, genetic and cultural (Laland 2008). Genetic variants influence the development and spread of cultural traits, while cultural practices affect selection on genes. As a result, genes and culture coevolve as linked dynamical processes. As a kind of corollary hypothesis, an especially controversial claim is that social learning stabilises cultural differences at the group level, which in turn introduces the possibility of selection at the level of the cultural group (Henrich 2004, Richerson et al. 2016).

We examine a kind of proof of concept for these ideas. Specifically, we do not directly consider culture's influence on genetic fitness, but we do insist on an attempt to identify cleanly the 10 causal influence of culture on decisions affecting health and fertility. Identifying cultural variation 11 as a group-level phenomenon is often a difficult empirical challenge because culture typically 12 covaries with many other variables related to institutions, the environment, and possibly even 13 genes. To meet this challenge, we exploit a distinctive feature of Switzerland's geography, a linguistic and cultural border that separates the German-speaking part of the country from the 15 French-speaking part. Right at the border, the environments for French speakers and German 16 speakers are necessarily identical. Moreover, the French- and German-speaking parts of the 17 country are genetically similar in general (Buhler et al. 2012). Finally, in some regions, the border 18 does not match any institutional boundary. Thus, right at the border, we have the possibility of observing variation in preferences and norms that we can say is cultural in the precise sense 20 that it cannot be institutional, environmental, or genetic. This situation represents an unusual 21 opportunity because cultures often covary with one or more of these variables. 22

Consider two examples that illustrate the challenges of isolating culture in domains that could influence selection on genes. First, lactase persistence is a classic example. In most mammals, including humans, lactase production declines after weaning, but some populations have evolved the ability to produce lactase throughout adulthood, a condition known as lactase persistence. This adaptation is thought to have arisen in response to the cultural practice of dairy farming, which allowed people to consume milk and dairy products as a significant part of their diet. Nonetheless, recent evidence suggests that multiple factors, including different environmental conditions, have contributed to lactase persistence, and that dairying alone is probably insufficient to explain the spread of the trait. In particular, exposure to famine and diseases has played a

crucial role in the evolution of lactase persistence (Evershed et al. 2022). Second, the cultural practice of cooking and its influence on human gut size is another classic example. Cooking allows us to pre-digest our food over the campfire or on the stove, which improves the biological availability of the nutrients in the food. Cooking as a cultural innovation likely allowed our ancestors to evolve smaller guts because they were able to extract more energy from their food for a given metabolic cost. Thus, energetic resources within the body became available for other functions such as brain growth and development. This shift in energy allocation is thought to have played a key role in the evolution of larger brains and shorter digestive tracts in humans compared to our primate relatives. Stories of this sort are interesting and compelling, and they may very well be correct. They are not, however, causal explanations. Valid comparisons that we could rely on to represent the counterfactual state are not available to us and probably never will be.

#### 44 1.1 Identifying Culture

Identifying the causal influence of culture on gene selection is a challenge. Comparing the average behaviours of two populations often cannot provide evidence for cultural variation (Bell et al. 2009). If environmental conditions, institutions, and other socioeconomic variables covary with culture, isolating the extent to which group-level variation is specifically cultural can be exceedingly difficult. Lamba & Mace (2011), for example, compared groups within the same culture but living in different locations, and they found substantial variation across the groups. This kind of result suggests that large differences among groups can be environmental just as surely as they can be cultural, and indeed recent evidence suggests that ecology can explain a substantial amount of human population diversity (Wormley et al. 2022).

That said, a number of new tools have been developed to allow the identification of causal effects without randomised experiments, and these tools can potentially help us identify culture. These quasi-experimental methods include the regression discontinuity design (RDD). The basic idea of the regression discontinuity design is to compare the outcomes of individuals just above and below some threshold. Intuitively, researchers estimate two regression lines, one on each side of the threshold, and doing so identifies any discontinuities in the response variable that occur right at the threshold (Lee & Lemieux 2010, Cattaneo et al. 2019). A few studies have used a variant of this method, the spatial regression discontinuity design, to identify cultural discontinuities and the Swiss language border. We adopt the same basic approach here.

These studies are known as "Röstigraben studies", a type of spatial regression discontinuity 63 design that examines cultural differences in behaviour in Switzerland. The term "Röstigraben" – 64 German for "hash brown trench" – refers to a linguistic and cultural border within Switzerland. 65 The border separates the German-speaking part from the French-speaking part of the country, and in some regions it does not match any institutional boundary. With appropriate data, researchers could in principle check for discontinuities in any variable of interest right at the language border, and by doing so the researcher would effectively isolate cultural differences, as a group-level phenomenon, in identical institutional and ecological settings. Using this technique, Eugster et al. (2011) document a persistent difference in the demand for social insurance at the border, and Eugster et al. (2017) also found a significant discontinuity in unemployment duration. Focusing 72 on the bilingual canton of Fribourg, Brown et al. (2018) discovered a systematic difference in 73 the financial literacy of students across the border, and their analyses suggest that the effect is driven by cultural differences rather than unobserved heterogeneity in policies.

#### <sup>76</sup> 1.2 Switzerland's Linguistic and Cultural Landscape

Switzerland is a multilingual country with four official languages: German, French, Italian, and Romansh. German is the most widely spoken language at home (62%), while French is second (22.8%). Switzerland's linguistic diversity is a unique feature that has played a significant role in shaping its culture and society. Multilingualism is a common characteristic among Swiss people. However, the historical border between the French- and the German-speaking regions has remained clear-cut. A sharp change in the main language spoken at home persists when switching from one side of the border to the other (OFS 2022a). Because the language border is clear and well-defined in space, we can meaningfully isolate discontinuous differences that occur right at the border.

Beyond language, conventional wisdom posits that this linguistic border also captures differences in values, norms, and preferences. Swiss media and citizens often view it as a cultural
divide that marks contrasting attitudes. During federal elections, when voting on shared issues,
these differences become especially apparent (Etter et al. 2014). Furthermore, the French- and
German-speaking regions show distinct patterns of health-related behaviours on average. For
instance, French speakers typically consume more red meat but less butter, milk, and coffee than
their German-speaking counterparts (Chatelan et al. 2017, Rochat et al. 2019). These comparisons of group averages do not provide causal evidence, but they do fit with the conventional

wisdom within Switzerland. When you cross the Röstigraben, it's not just the language that
changes; culture more broadly changes, too. That said, we can check to see if this is the case
with a spatial regression discontinuity design. The basic idea is to code variables of interest
as a function of distance from the language border, and then use the method to estimate any
discontinuities in the variables right at the border. Doing so is effectively like comparing what
happens one meter to the east of the border to what happens one meter west of the border.

#### 1.3 The Cultural Components of Fitness

Having explained our strategy to isolate culture's causal effect, we now turn to the second consideration. Namely, what kinds of available data connect possible cultural differences within Switzerland to fertility and mortality, the two basic components of genetic fitness? In our study, we focus on the tendency of people to vote for or against policies that should impact either the survival or reproduction of individuals. In Switzerland, the leading causes of death are predominantly disease. In 2018, cardiovascular diseases contributed to 31% of the deaths, while cancer accounted for 26%. Dementia is third at 10%. Because the majority of deaths are related to (the absence of) health, we focus on choices related to health to understand how culture could influence survival rate. Specifically, we investigate choices related to the healthcare system and the management of pandemics. 

Shifting to fertility and drawing on Hrdy's work on the evolutionary basis of parenthood (1999), we focus on women's freedom of choice regarding investments in offspring. Human infants are highly resource-intensive, and raising a human child requires cooperation among multiple caregivers. Humans are cooperative breeders, and presumably women have long been subject to selection for the ability to assess the social support available for raising a child. If adequate support is lacking, women may choose not to invest in the child and prioritise potential future offspring instead. In terms of genetic fitness, women need the freedom to manage trade-offs between investing in current offspring versus conserving resources for potential future offspring. In that sense, cultural practices that limit women's autonomy could be viewed as imposing a detrimental effect on the fitness of women who have not completed reproduction and on the inclusive fitness of any genetic relatives. We investigate potential differences in support for three types of policy that should influence women's freedom of choice and degree of social support during and after pregnancy. These three types of policy pertain to abortion access, assisted reproduction, and paid parental leave.

In sum, our study aims to investigate the causal influence of culture on health- and fertilityrelated choices and to discuss how any differences might relate to genetic fitness. To meet this
goal, we use a quasi-experimental design based on distance from the Röstigraben, a linguistic and
cultural border in Switzerland. We are looking for discontinuities in choices at the border. Any
discontinuities at the border would suggest a cleanly identified cultural difference that shapes
preferences and behaviour. We will then discuss, somewhat speculatively, how these cultural
differences could affect the relative fitness of individuals in the two cultural groups.

#### 132 2 Methods

#### 133 2.1 Referanda Data

To explore potential cultural differences in decision-making domains related to fertility and 134 mortality, we use data from referenda in Switzerland. Because we are using a regression 135 discontinuity design, we need a substantial amount of geographically precise data, which the 136 referenda data provide. We focus on referenda at the Swiss level and thus common to all cantons. 137 Finally, referends occur multiple times a year and encompass a wide range of topics, including health, the healthcare system, and fertility. However, the sample represents only the voting 139 population and excludes the opinions of non-voters on both sides of the border. Nonetheless, the 140 laws are based on the decisions of voters. As such, even though our data are not representative 141 of the Swiss population, they can be helpful in identifying cultural differences in the voting 142 population. We use the percentage of "yes" votes in referenda as our response variables, and we 143 estimate discontinuities in referenda results across municipalities on both sides of the border. Namely, we focus on a preregistered list of referenda related to health or fertility in the past 145 decade (Faessler et al. 2022). The data are provided by the Federal Statistical Office and include 146 referenda results across municipalities, with our unit of analysis being the municipality. We 147 selected municipalities within 100 km of the language border, totalling 1,409 municipalities. 148

#### 149 2.2 Regression Discountinuity Design

A regression discontinuity design has three essential elements: a threshold, a running variable, and a treatment. In our case, the threshold is the cultural border, the continuous variable is the distance from this border, and the treatment is the culture. Starting from these elements, we estimate two regression lines on each side of the border to examine whether voting results are discontinuous at the border. As such, we study the effect of moving from one side of the language and cultural boundary to the other on referenda outcomes and the distribution of policy preferences these outcomes represent.

The generic regression model for these regression discontinuity designs can be represented as follows.

$$y_m = \beta_0 + \beta_1 German_m + \beta_2 f_0(Distance_m) + \beta_3 German_m * f_1(Distance_m) + controls + \epsilon_m (1)$$

In detail,  $y_m$  denotes the outcome of interest for municipality m, which is the proportion of "yes" votes for a referendum.  $German_m$  is a dummy variable that takes the value of 1 if the 158 municipality is on the German side of the border and 0 otherwise. In that sense,  $\beta_1$  captures 159 the discontinuity of interest, the cultural discontinuity at the border. A significant  $\beta_1$  value 160 indicates a causal effect of culture on voting decisions at the border.  $Distance_m$  is the running 161 variable that measures the distance from the border.  $f_0()$  and  $f_1()$  are functions of distance 162 to the border that will be estimated. Both  $Distance_m$  and its interaction with  $German_m$  take 163 care of controlling for effects that happen away from the border and that could be driven by 164 environmental differences. Throughout the study, we will estimate different versions of this 165 generic regression discontinuity model, each of which will focus on a distinct referendum. 166

In this analysis, municipality language  $German_m$  and distance from the language border  $Distance_m$  are our main independent variables. Distance from the border, in particular, plays a crucial role, and we explain in detail how the measure is constructed. First, using the same distance data as Eugster et al. (2011), each municipality is assigned a language according to the language spoken by most of its population. Second, the distance to the language border is calculated by determining the shortest road distance between the focal municipality and the nearest municipality where the other language is spoken. Further, the distance is set as negative for French-speaking municipalities and positive for German-speaking municipalities.

167

168

169

170

171

172

174

175

176

177

178

179

180

Our statistical model controlled for municipality type because rural and urban areas could exhibit different voting patterns. We control for this possibility by including a dummy for municipality type, i.e. whether the municipality is located in an urban or rural area. We also include canton fixed effects. In Switzerland, a federal system divides power between the state and the cantons. Cantons are administrative subdivisions of the country and have authority over education, health care, policing, and taxation. In particular, institutions related to health

and fertility may vary across cantons. We include a canton fixed effect to account for this variation. Nevertheless, the language border crosses some cantons and does not correspond to an institutional boundary.

A fundamental assumption of regression discontinuity design is that at the threshold, the treated and control groups differ only by treatment. Because our unit of analysis is the municipality, we necessarily move from one municipality to another at the threshold. However, while municipalities have a certain degree of autonomy, their powers are limited by cantonal and federal laws. Municipalities are mainly responsible for local governance, including waste management, water supply, social welfare and public transport. Thus, even though institutions change from one municipality to another, the institutional changes are limited and not directly related to health and fertility.

	Mean all	French l.	German l.	Difference	At the border
Population size	3163.38	2609.39	3576.18	966.79	-121.512
Population variation (%)	8.83	13.36	5.45	-7.91***	-6.307***
Density	323.73	203.00	413.69	210.69***	102.682
Immigrants (%)	14.19	16.14	12.74	-3.40***	-5.280***
Household size	2.31	2.37	2.27	-0.10***	0.023
0-19 years (%)	20.45	21.97	19.32	-2.65***	-1.704***
20-64 years (%)	59.74	59.75	59.73	-0.02	0.331
+65  years  %	19.81	18.28	20.95	2.67***	1.373***
Young dependency ratio	34.52	36.81	32.81	-4.00***	-2.839***
Mean taxable revenue	69,762	66,617	72,275	5,658***	10,257**
Tax rate for families	5.30	4.94	5.57	0.63***	$-0.145^{***}$
Tax rate for singles	15.40	15.33	15.45	0.12	-0.284***
Social assistance (%)	2.69	2.80	2.61	-0.19	-1.213***

Table 1: Municipalities and population characteristics around the border. Notes: "Mean all" refers to the mean of municipalities within 50 km of the language border. "French language" includes only the municipalities where most of the population speaks French, within a 50km range. "German language", the municipalities where most of the population speaks German, within a 50km range. "Difference" shows the mean difference between French-language municipalities and German-language municipalities. "At the border" shows the difference estimated at the language border using regression discontinuity design and controlling for population, canton, and whether the municipality is urban or rural. p < 0.1; \*\*p < 0.05; \*\*\*p < 0.01. Source: Swiss Federal Statistical Office (SFO). Distances from search.ch.

Aside from institutions, population characteristics may also vary at the border. Table 1 provide the statistics for a selection of population and municipality variables likely to influence choices related to health and fertility. The variables include population size and characteristics, age structure within the population, and a series of wealth indicators. Most of the variables are not perfectly balanced at the border, but regions are more balanced at the border than overall (column "Difference" has larger differences than "At the border"). In particular, the age structure and wealth seem to differ on the border's two sides. The municipalities on the German-speaking

side count more older individuals and fewer younger individuals while having higher revenues and smaller tax ratios. These differences could suggest that the population on the German-speaking side of the border is more preoccupied with health, but it also benefits from higher revenues to prevent disease or provide medical care.

Importantly, our setting cannot exclude that some individuals decide to move to the other side of the border. If so, people would self-select their treatments, which would undermine to some extent our identification strategy. While people could decide to live in the region that best matches their values, the language border is sharp. Our data indicate that the mean proportion of French speakers shifts from 74% to 12% within a distance of only 6 km. Similarly, the proportion of German speakers shifts from 24% to 86%. Moving to another linguistic region would require the individual to learn the other language, which necessarily constitutes a barrier. Further, the average moving distance is 13 km, and most of the moves (58%) happen within a distance of 5 km (OFS 2022b). Although we cannot exclude that some individuals self-select in treatments, we suspect this mechanism has limited effects. 

#### 3 Results

Our results show multiple discontinuities in voting behaviours at the language border. Before turning to these results, we would like to explain the generic argument for why discontinuities are interesting from a gene-culture coevolutionary perspective. First, assume that policies related to health and reproduction vary in terms of how they affect mortality and fertility. Some policies might favour more children and other policies fewer children. This would mean, in turn, that policies, if enacted, would vary in terms of how they incentivise individuals to manage the trade-offs between the quantity and quality of their offspring. Analogously, some policies might augment the scope for individuals to rely on social support when raising offspring, while other policies might do the opposite. In this way, if enacted policies would vary in terms of how they incentivise individuals to manage the trade-offs between current and future offspring. Lastly, policies related to pandemics should affect the risk of infectious disease and by extension the risk of mortality. Policies related to healthcare more broadly should affect the extent to which individuals invest in their health and in turn survival. For example, one of the referenda below concerned how to organise health insurance. Even if we imagine that the alternatives would have no consequences in terms of the quality of healthcare supplied we can easily imagine that

different insurance schemes would affect behaviour on the demand side. Some schemes might incentivise healthy lifestyles and preventative treatments, while other schemes might tip the balance in favour of treating people after they get sick.

Second, assume that for a given referendum one of the policies under consideration is best in 232 terms of expected fitness, and right at the border the best policy is the same on both sides of 233 the border. This assumption does not mean that the best policy is the same throughout the 234 French- and German-speaking regions. It simply means that the best policy is the same right at 235 the border. We do not know which policy is better, nor does the answer to this question matter 236 for present purposes. We simply assume that one is better than the other. If this is true, then 237 a discontinuity implies that one of the two groups favours the sub-optimal policy for cultural 238 reasons, where cultural reasons by this account must be separate from institutions, genes, and 239 environment. This sub-optimal policy, if enacted, would bring an expected fitness cost, however 240 small, relative to the other policy under consideration. For each of the referenda we examine, we 241 speculate about such possibilities in greater detail below.

#### Health-related referanda 3.1 243

229

230

231

244

245

247

249

251

28 September 2014, the referendum for a single public health insurance company.

First, we analysed the results of the referendum on creating a single public health insurance company, which took place on 28 September 2014. Under the proposed single-payer system, a 246 public insurance company would have replaced the current private insurance companies, and all residents would have been required to enrol in the public plan. Supporters argued that the 248 single-payer system would reduce administrative costs and improve access to healthcare. At the same time, opponents claimed that it would lead to longer waiting times and lower quality of 250 care.

Figure 1 shows a strong discontinuity at the border in the pattern of "yes" votes proportions 252 across municipalities. The left-hand side of the graph displays French-speaking municipalities, 253 while the right-hand side shows German-speaking municipalities. In almost all municipalities on the French-speaking side of the border, the proportion of "yes" votes is higher than in 255 municipalities on the German-speaking side. The red lines represent linear regression lines. 256 Linear regression results in Table 2 confirm the presence of a discontinuity in voting results at 257 the border. The German language estimate is not sensitive to controlling for canton fixed effects 258 and whether the municipality is urban or rural (estimate  $\in \{-0.199; -0.219; -0.221\}, p < 0.01$ ).

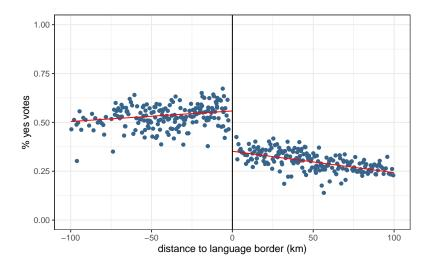


Figure 1: Average proportion of "yes" votes to the referendum for a single public health insurance, by distance to the language border. Notes: The left-hand side of the graph displays French-speaking municipalities; the right-hand side, Greman-speaking municipalities. The red lines are the linear regression lines. Source: Federal Statistical Office. Distances from search.ch.

	(1)	(2)	(3)
German Language	-0.199***	-0.219***	-0.221***
	(0.009)	(0.009)	(0.009)
German*Distance	-0.002***	-0.002***	-0.002***
	(0.0002)	(0.0002)	(0.0002)
Distance	0.001***	0.001***	0.001***
	(0.0001)	(0.0001)	(0.0002)
Urban			0.022***
			(0.004)
Constant	0.558***	0.574***	0.554***
	(0.007)	(0.016)	(0.016)
Cantons FE	No	Yes	Yes
Observations	1,409	1,409	1,353
Adjusted R <sup>2</sup>	0.662	0.804	0.807

Table 2: Referenda for a single public health insurance company: regression analysis at the language border. Notes: The regression analysis shows the impact of switching from the French-speaking side of the border to the German-speaking side on voting results, that is, the proportion of "yes" votes in a municipality. "German language" indicates that the primary language of a municipality is German and is our variable of interest. "Distance" is the road distance to the language border. "Distance" and its interaction with "German language" control for effects that happen away from the border and environmental differences. We restrict our analysis to municipalities within 100km of the language border. Models (2) and (3) include controls for the canton. Model (3) includes a control variable for municipality characteristics, whether the municipality is located in a rural or urban area. Robust standard errors are in parenthesis. \*p<0.1; \*\*p<0.05; \*\*\*p<0.01. Source: Federal Statistical Office. Distances from search.ch.

The referendum on a single health insurance company highlights an interesting example of the potential influence of culture on fitness. Swiss citizens were asked if they would like

a single public health insurance system or multiple private health insurance companies. To illustrate the significance of this choice, imagine two extremes. At one extreme, a single insurance company would pool risk over the entire Swiss population. At the other extreme, each individual would self-insure and be responsible for her own healthcare and associated costs. Whatever the details, the optimal system in terms of an individual's health, survival, and fitness must lie between these two extremes. We observed that the two groups supported different policies at the border. If, however, the distribution of optimal strategies was the same right at the border, the discontinuity in preferences right at the border means that at least one of the two cultures supported a sub-optimal policy for cultural reasons. To maintain cultural beliefs or preferences, one group was prepared to support a fitness cost relative to the optimal policy. 

#### 222 September 2013, revision of the law on epidemics and 13 June 2021, Covid law.

The second example comes from two referenda related to the management of epidemics. The two referenda are 8 years apart. On 22 September 2013, Switzerland held a first referendum on revising the law on epidemics, and the proposed changes aimed to enhance the country's response to any future pandemics. The revised law would have expanded the government's powers to contain outbreaks, require vaccinations, and collect health data for public health reasons. However, groups such as anti-vaxxers and privacy advocates were concerned about the increased surveillance and data collection that could follow. Eight years later, on 13 June 2021, Swiss citizens voted on a related question, namely the Covid law. The proposal was to give the government extraordinary powers to manage the Covid-19 pandemic, powers such as imposing restrictions on public life and providing financial aid to those affected. However, the law faced opposition from groups who believed it gave the government too much power and infringed on individual freedoms. Both laws were approved by a majority vote of around 60%.

Figure 2 plots the average proportion of "yes" votes for these two referenda across municipalities on the two sides of the language border. The two figures present similar patterns, namely a negative slope on both sides and a steeper slope on the French side. However, these two graphs by themselves do not allow us to confirm or disconfirm the presence of discontinuities at the border.

Tables 3 and 4 present the results of the regression analyses. Both results show quantitatively small estimates whose significance varies across models. These results should be interpreted with caution. We focus on model 3 results, where this model is the most demanding specification

	(1)	(2)	(3)
German Language	-0.050***	-0.014	-0.016*
3 3	(0.009)	(0.010)	(0.010)
German*Distance	0.001***	-0.0003	-0.0004*
	(0.0002)	(0.0002)	(0.0002)
Distance	-0.001***	-0.001***	-0.001***
	(0.0001)	(0.0002)	(0.0002)
Urban			0.062***
			(0.004)
Constant	0.592***	0.695***	0.639***
	(0.007)	(0.018)	(0.018)
Cantons FE	No	Yes	Yes
Observations	1,409	1,409	1,353
Adjusted R <sup>2</sup>	0.382	0.525	0.594

Table 3: Revision of the epidemics law: regression analysis at the language border. Notes: The regression analysis shows the impact of switching from the French-speaking side of the border to the German-speaking side on voting results, that is, the proportion of "yes" votes in a municipality. "German language" indicates that the primary language of a municipality is German and is our variable of interest. "Distance" is the road distance to the language border. "Distance" and its interaction with "German language" control for effects that happen away from the border and environmental differences. We restrict our analysis to municipalities within 100km of the language border. Models (2) and (3) include controls for the canton. Model (3) includes a control variable for municipality characteristics, whether the municipality is located in a rural or urban area. Robust standard errors are in parenthesis. \*p < 0.1; \*\*p < 0.05; \*\*\*p < 0.01. Source: Federal Statistical Office. Distances from search.ch.

	(1)	(2)	(3)
German Language	-0.0005	0.029**	0.027**
	(0.010)	(0.012)	(0.011)
German*Distance	0.001***	-0.0003	-0.0004*
	(0.0002)	(0.0003)	(0.0002)
Distance	-0.002***	-0.0002	-0.0002
	(0.0002)	(0.0002)	(0.0002)
Urban			0.094***
			(0.005)
Constant	0.541***	0.617***	0.528***
	(0.008)	(0.022)	(0.020)
Cantons FE	No	Yes	Yes
Observations	1,409	1,409	1,353
Adjusted $\mathbb{R}^2$	0.186	0.272	0.440

Table 4: Revision of the Covid law: regression analysis at the language border. Notes: The regression analysis shows the impact of switching from the French-speaking side of the border to the German-speaking side on voting results, that is, the proportion of "yes" votes in a municipality. "German language" indicates that the primary language of a municipality is German and is our variable of interest. "Distance" is the road distance to the language border. "Distance" and its interaction with "German language" control for effects that happen away from the border and environmental differences. We restrict our analysis to municipalities within 100km of the language border. Models (2) and (3) include controls for the canton. Model (3) includes a control variable for municipality characteristics, whether the municipality is located in a rural or urban area. Robust standard errors are in parenthesis. \*p < 0.1; \*\*p < 0.05; \*\*\*p < 0.01. Source: Federal Statistical Office. Distances from search.ch.

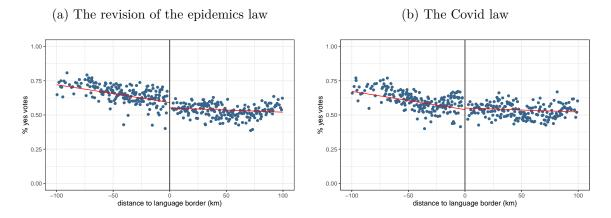


Figure 2: Average proportion of "yes" votes to the two referends on epidemics management across municipalities, by distance to the language border. Notes: The left-hand side of the graph displays French-speaking municipalities; the right-hand side, Greman-speaking municipalities. The red lines are the linear regression lines. Source: Federal Statistical Office. Distances from search.ch.

in terms of causality because it includes controls for cantons and whether the municipality is urban. The two estimates are significant and suggest a discontinuity in voting behaviours at the border. In 2013, the municipalities on the German-speaking side of the border were less likely to accept the law (estimate = -0.016, p < 0.1). In 2021, the effect goes in the opposite direction. Municipalities on the German-speaking side of the border are more likely to vote "yes" (estimate = 0.027, p < 0.05). Even though we should treat these results as provisional, we can also discuss possible reasons for such a change. In 2013, the threat of an actual epidemic was very abstract. In 2021, Covid-19 had appeared and made the consequences of a pandemic very concrete. Observing the consequences of the Covid-19 pandemic could have caused a shift in opinions in both directions. Being confronted with the reality of the Covid-19 pandemic and the number of deaths, individuals previously sceptical about the necessity of strict widespread measures could have changed their minds. On the other hand, previously cautious individuals could have come to the conclusion that the treatment was worse than the disease, particularly if they belonged to a category of the population spared from the worst forms of the disease.

Disease outbreaks and pandemics can have substantial impacts on individual fitness. Therefore, the revised law on epidemics and Covid law could potentially have affected the fitness of Swiss citizens. During pandemics, large-scale actions are more effective, as highly infectious diseases spread on a large scale. Approving these laws could thus have improved fitness by reducing the risk of disease transmission and ensuring access to healthcare and financial support. Voting against these laws would have meant supporting a potential individual fitness cost. However, a laissez-faire approach could have benefited individual fitness in some situations. For example, we

know that Covid-19 was less severe for younger people. The costs of shutdowns, for example, might have loomed relatively largely for them, while the risks from the disease would have been minimal. In such cases, voting for the laws might have imposed a fitness cost. Regardless, a discontinuity at the border implies that one group showed relatively strong support for a policy that would have imposed fitness costs when compared to the other policy.

#### 3.2 Fertility-related referanda

319

327

328

329

330

9 February 2014, referendum prohibiting the reimbursement of abortion. We now provide three examples related to fertility. We start with the referendum on the reimbursement of abortion. On 9 February 2014, Swiss citizens voted on the prohibition of the reimbursement of abortion by health insurance companies. Proponents of the proposal argued that taxpayers should not be forced to pay for a procedure they consider morally objectionable. Conversely, opponents argued that women should have access to safe and affordable abortion services, regardless of their financial situation.

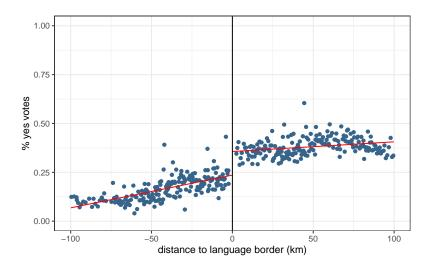


Figure 3: Average proportion of "yes" votes to referendum prohibiting the reimbursement of abortion across municipalities, by distance to the language border. Notes: The left-hand side of the graph displays French-speaking municipalities; the right-hand side, Greman-speaking municipalities. The red lines are the linear regression lines. Source: Federal Statistical Office. Distances from search.ch.

Figure 3 presents the percentage of votes in favour of the initiative across municipalities at different distances of the language border. The data show an evident discontinuity at the border. Municipalities on the French-speaking side of the border were less likely to vote in favour of modifying the law than municipalities on the German-speaking side. Regression analysis results in Table 5 confirm these descriptive results. The German language estimate is significant in the

three models, and adding controls does not change this in any way (estimate  $\in \{0.122; 0.125;$ 0.127}, p < 0.01).

	(1)	(2)	(3)
German Language	0.122***	0.125***	0.127***
	(0.008)	(0.009)	(0.009)
German*Distance	-0.001***	0.0003	0.0003*
	(0.0002)	(0.0002)	(0.0002)
Distance	0.002***	0.0005***	0.0005***
	(0.0001)	(0.0002)	(0.0002)
Urban			-0.041***
			(0.004)
Constant	0.236***	0.133***	0.174***
	(0.006)	(0.017)	(0.017)
Cantons FE	No	Yes	Yes
Observations	1,409	1,409	1,353
Adjusted R <sup>2</sup>	0.676	0.756	0.770

Table 5: Referendum prohibiting the reimbursement of abortion: regression analysis at the language border. Notes: The regression analysis shows the impact of switching from the French-speaking side of the border to the German-speaking side on voting results, that is, the proportion of "yes" votes in a municipality. "German language" indicates that the primary language of a municipality is German and is our variable of interest. "Distance" is the road distance to the language border. "Distance" and its interaction with "German language" control for effects that happen away from the border and environmental differences. We restrict our analysis to municipalities within 100km of the language border. Models (2) and (3) include controls for the canton. Model (3) includes a control variable for municipality characteristics, whether the municipality is located in a rural or urban area. Robust standard errors are in parenthesis. \*p < 0.1; \*\*p < 0.05; \*\*\*p < 0.01. Source: Federal Statistical Office. Distances from search.ch.

334

337

341

Restricting women's access to abortion could have considerable genetic fitness implications, particularly for women. As cooperative breeders, mothers require social support to raise their 335 children. They must balance investment in their current offspring with investment in potential 336 future offspring (Hrdy 1999). In that sense, any restrictions on access to abortion would limit women's ability to manage this trade-off and impose a fitness cost on women. The 2014 referendum 338 prohibiting the reimbursement of abortion in Switzerland could have resulted in such a cost for women, given the potential restrictions on access that the initiative could have imposed. The discontinuity in the voting results at the border suggests that one group was more willing to support a sub-optimal policy in terms of fitness. In particular, to preserve moral values, the 342 German-speaking group was willing to pay the expected fitness cost related to the sub-optimal 343 policy compared to the other policy under consideration.

5 June 2016, referendum on assisted reproduction. On 5 June 2016, Swiss citizens voted to modify the medically assisted reproduction law. The proposed amendment aimed to legalize, under certain conditions, the genetic diagnosis of embryos derived from in vitro fertilization before implanting the embryos. The amended law would have allowed pre-implementation diagnosis only for carriers of alleles associated with severe hereditary disease or those who cannot have a child naturally. Supporters argued that the law was necessary to provide couples with the same reproductive options already available in neighbouring countries. On the other hand, opponents feared that the revision would have lead to an ethically unacceptable expansion of genetic testing on human embryos and undermined the traditional family structure.

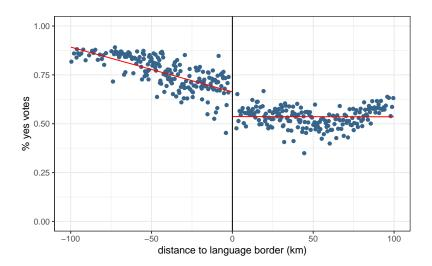


Figure 4: Average proportion of "yes" votes to referendum allowing genetic diagnosis of embryos, across municipalities, by distance to the language border. Notes: The left-hand side of the graph displays French-speaking municipalities; the right-hand side, Greman-speaking municipalities. The red lines are the linear regression lines. Source: Federal Statistical Office. Distances from search.ch.

Figure 4 shows the average proportion of "yes" votes across municipalities at various distances from the language border. Data present a clear discontinuity at the border. Further, most data points on the French-speaking side of the border are above the data points on the German-speaking side. At the border, the French-speaking group is more likely to be in favour of amending the law than the German-speaking group. These results are confirmed by the regression analysis results presented in Table 6. The German language estimate is significant (estimate  $\in \{-0.131; -0.099; -0.097\}$ , p < 0.01).

The outcome of the 5 June 2016's referendum on pre-implantation genetic diagnosis could have had fitness consequences at the individual level. By allowing couples with serious hereditary diseases to implant healthy embryos selectively, the legalisations of pre-implantation diagnosis

	(1)	(2)	(3)
German Language	-0.131***	-0.099***	-0.097***
	(0.010)	(0.010)	(0.010)
German*Distance	0.002***	-0.001**	-0.001***
	(0.0002)	(0.0002)	(0.0002)
Distance	-0.002***	-0.0004**	-0.0003**
	(0.0002)	(0.0002)	(0.0002)
Urban			0.050***
			(0.004)
Constant	0.664***	0.809***	0.758***
	(0.007)	(0.018)	(0.018)
Cantons FE	No	Yes	Yes
Observations	1,409	1,409	1,353
Adjusted R <sup>2</sup>	0.638	0.772	0.792

Table 6: Referendum on assisted reproduction: regression analysis at the language border. Notes: The regression analysis shows the impact of switching from the French-speaking side of the border to the German-speaking side on voting results, that is, the proportion of "yes" votes in a municipality. "German language" indicates that the primary language of a municipality is German and is our variable of interest. "Distance" is the road distance to the language border. "Distance" and its interaction with "German language" control for effects that happen away from the border and environmental differences. We restrict our analysis to municipalities within 100km of the language border. Models (2) and (3) include controls for the canton. Model (3) includes a control variable for municipality characteristics, whether the municipality is located in a rural or urban area. Robust standard errors are in parenthesis. \*p < 0.1; \*\*p < 0.05; \*\*\*p < 0.01. Source: Federal Statistical Office. Distances from search.ch.

could have increased their offspring's chances of survival and reproduction, ultimately leading to a positive impact on individual fitness. However, genetic screening implies an opportunity 365 cost. Using genetic screening for non-medical reasons, such as selecting specific traits such as eye 366 colour or height, could result in a waste of resources. Unnecessary screening might divert limited 367 resources away from other procedures that could matter more in terms of health. We do not know 368 what screening level maximised individual fitness in that particular environment. Nonetheless, we observed that at the border, the two groups had different preferences and associated voting 370 behaviours, where one policy would presumably impose a fitness cost on individuals relative to 371 the other policy. 372

27 September 2020, referendum on paternity leave. Our last example focuses on paternity
leave. On 27 September 2020, Swiss citizens had to decide whether fathers should be granted two
weeks of paid paternity leave. The proposed amendment to the Swiss Federal Constitution aimed
to give fathers the right to take two weeks off work after the birth of a child. This leave would
have been financed by the government. Proponents of the amendment argued that paternity

leave would have provided fathers with the opportunity to bond with their newborns and help reduce gender inequality in the workplace and society. On the other hand, opponents claimed that the proposed paternity leave policy would have increased costs for employers and should not be legislated at the federal level.

378

379

380

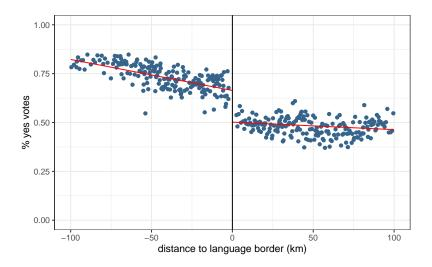


Figure 5: Average proportion of "yes" votes to referendum on paternity leave across municipalities, by distance to language border. Notes: The left-hand side of the graph displays French-speaking municipalities; the right-hand side, Greman-speaking municipalities. The red lines are the linear regression lines. Source: Federal Statistical Office. Distances from search.ch.

Figure 5 presents the average proportion of "yes" votes for the referendum on paid paternity 382 leave across municipalities at different distances from the language border. We observe a clear discontinuity at the language border. Municipalities on the French-speaking side of the border were more likely to approve a paid paternity leave than those on the German-speaking side. 385 Table 7 presents the regression analysis. The results confirm the descriptive evidence from the 386 graph. The German language estimate is significant and not sensitive to additional controls for 387 cantons and whether the municipality is urban or rural (model (3) estimate = -0.160, p < 0.01). 388 Paternity leave may have had positive fitness consequences. Paternity leave allows fathers 389 to spend more time with their newborn children. The more the father invests, the better 390 the outcomes should tend to be for the current offspring. However, we could also imagine a 391 countervailing effect for men. By investing time and resources in current offspring, fathers 392 are potentially hindering their careers, which could make them less attractive in the future. 393 Consequently, fathers are potentially hindering their ability to identify opportunities to mate with other women. In this sense, paternity leave could partially harm fathers' fitness. We observe 395 that the two groups adopted different voting behaviours at the border. Assuming the acceptance

	(1)	(2)	(3)
German Language	-0.171***	-0.155***	-0.160***
	(0.009)	(0.010)	(0.009)
German*Distance	0.001***	-0.0003	-0.0003
	(0.0002)	(0.0002)	(0.0002)
Distance	-0.002***	-0.001***	-0.001***
	(0.0001)	(0.0002)	(0.0002)
Urban			0.067***
			(0.004)
Constant	0.665***	0.769***	0.704***
	(0.007)	(0.019)	(0.018)
Cantons FE	No	Yes	Yes
Observations	1,409	1,409	1,353
Adjusted R <sup>2</sup>	0.715	0.773	0.811

Table 7: Referendum on paternity leave: regression analysis at the language border. Notes: The regression analysis shows the impact of switching from the French-speaking side of the border to the German-speaking side on voting results, that is, the proportion of "yes" votes in a municipality. "German language" indicates that the primary language of a municipality is German and is our variable of interest. "Distance" is the road distance to the language border. "Distance" and its interaction with "German language" control for effects that happen away from the border and environmental differences. We restrict our analysis to municipalities within 100km of the language border. Models (2) and (3) include controls for the canton. Model (3) includes a control variable for municipality characteristics, whether the municipality is located in a rural or urban area. Robust standard errors are in parenthesis. \*p < 0.1; \*\*p < 0.05; \*\*\*p < 0.01. Source: Federal Statistical Office. Distances from search.ch.

of paternity leave has fitness consequences and that at the border the optimal policy was the
same, then one group showed relatively strong support for a policy that would have imposed
individual fitness costs compared to the other policy. If we assume paternity leave is beneficial
for fitness, then the group on the German-speaking side of the border showed relatively strong
support for a policy that would have yielded a fitness cost relative to the other policy, a policy
that enjoyed more support on the French-speaking side.

#### 403 4 Discussion

We have investigated the causal influence of culture on health- and fertility-related choices using a spatial regression discontinuity design and Swiss referenda data. Our results show multiple discontinuities at the language border. Such discontinuities isolate cultural variation in preferences for policies that, if enacted, would have presumably affected health and fertility choices at the individual level. We have also speculated about connections between possible referenda outcomes and downstream effects on genetic fitness. Although the details of these speculations differ, the generic logic is always the same. For a given referendum, assume that

one policy was optimal in the sense that it would have promoted choices and created incentives that would have been better – in terms of individual expected fitness – than the other policy. We do not know which policy was optimal in this sense, but we assume that one was better, and the other was worse. If, in addition, the optimal policy right at the border was the same on both sides of the border, then any discontinuity in voting at the border implies that one of the two groups supported the sub-optimal policy for cultural reasons. More to the point, one of the two groups supported a policy that would have negatively affected health, survival, and fertility relative to the other policy. By extension, the individuals in this group were ready to pay an opportunity cost in terms of fitness, and they were willing to impose this fitness cost on their Swiss fellows who would have been subject to the policy if enacted. We can view this opportunity cost in two ways. First, it would have represented an opportunity cost relative to the other policy under consideration. Second, it would have represented an opportunity cost in the form of reduced fitness relative to other societies, for example other countries in continental Europe. 

While our findings emphasise cultural differences in health- and fertility-related voting decisions at the language border, our study comes with several limitations. First, individuals could have, in principle, self-selected into treatments. People born on the French-speaking side of the border could have moved to the German-speaking region in search of a cultural environment more aligned with their personal values and vice versa. Although we suspect associated effects are trivial, we cannot definitively dismiss the potential impact of endogenous sorting into location at the border. Future research, equipped with more extensive data regarding the place of birth in lieu of the place of residence, would be better poised to control for any possible selection bias of this sort. Second, our sample consists solely of voters and is thus unrepresentative of the Swiss population. That said, laws and policies are enacted precisely on the basis of the preferences and decisions of voters, and in this sense our sample represents the politically engaged part of the population. As such, our data demonstrate how culture can shape voting decisions and policy outcomes.

Third, we do not know how cultural variation in voting translates into cultural variation in
behaviour. For instance, we found clear distinctions in voting about paternity leave. Yet, we
do not know how these kinds of differences might relate to the time fathers spend with their
children, and we do not know how people on both sides of the border might react to one policy
versus another. In general, we can imagine that the two groups might often support different

policies, but they might also react differently to the policy that prevails after all the votes are tallied. Future research could examine these kinds of questions by exploring cultural differences in behavioural responses to political outcomes.

Finally, the data only pertain to referenda results and do not distinguish between the different reasons people vote one way or another. Our task was to isolate, as much as possible, the effects of culture from the effects of environments, institutions, and even genes. Our approach separates the influence of culture on voting in this way, but it cannot identify which components of culture drive results. Observed variation at the border could be driven by differences in cultural domains related to religion, political affiliation, media consumption, or secular values. Future studies could unpack the discontinuities by investigating these kinds of underlying mechanisms.

Within the boundaries of these limitations, we have attempted to add a crucial element to the discussion of gene-culture processes by pushing for the clean identification of culture as a distinct cause of health- and fertility-related choices. In particular, genetic evolutionary processes do not favour stable differences between groups. Minimal gene flow between groups is enough to render groups nearly identical genetically (Frankham et al. 2002, Bell et al. 2009), and this seems to be the state of affairs at the Röstigraben in Switzerland (Buhler et al. 2012). This is crucial because, if groups are genetically similar, selection at the group level is irrelevant. If groups are different, in contrast, selection at the group level could easily matter. In this latter case, group selection can shape evolutionary dynamics in addition to selection at the individual level, and the result can be entirely new evolutionary regimes that would not otherwise be possible. Although the workaday evolutionary ecologist generally ignores such possibilities in strictly genetic systems, cultural evolutionary processes may be completely different (Mesoudi & Danielson 2008, Richerson et al. 2016). Our results show that cultural evolution can stabilise differences between groups, even amid ongoing contact, and it can do so in decision-making domains that should have a relatively close link to genetic fitness.

In particular, under the assumption that fitness effects are equivalent right at the border on both sides of the border, our results suggests that voters on one side or another routinely support a sub-optimal policy. The policy is sub-optimal in the sense that it should impose a cost in terms of expected fitness on individuals subject to the policy, but support for the policy is to some extent a group-level cultural phenomenon. This suggests the potential for cultures to maintain preferences detrimental to fitness when compared to some relevant benchmark.

These results are especially surprising because they hold in contemporary Switzerland.

Switzerland is one of the easiest places in the world to get from one place to another. The distances are short, and the trains are clean, pleasant, frequent, extremely long, and exceedingly reliable. Moreover, this has been the state of affairs for a long time. The flow of cultural information across the border on a daily basis must be extreme, and thus one might naively expect the Röstigraben to be a cute vestige of former times. Our results, however, show that the reality is quite the opposite.

Altogether, given the limitations of our approach, our contribution is twofold. First, we 481 highlight the value of using a quasi-experimental design to isolate the causal influence of culture on 482 decision making. Strangely, many of us are probably comfortable with the notion that somehow 483 cultural differences exist. However, from a strict empirical perspective, cultures routinely covary 484 with other confounds, and separating the effects of culture from these confounds can often be 485 difficult or impossible. Our approach does so by essentially identifying systematic group-level 486 differences that cannot be genetic, environmental, or institutional. Second, we specifically isolate 487 cultural effects of this sort in decision-making domains related to health and fertility. In this 488 way, although we do not examine genetic fitness directly, we do lean in this direction by focusing 489 on cultural variation in support for policies that should influence fertility, health, and survival. 490 The variation in question is a group-level phenomenon based on cultural evolutionary processes, 491 but it should have consequences for individual reproduction and by extension fitness. 492

#### 493 Acknowledgements

For their helpful comments, we thank seminar participants at the Institute for Advanced Study in Toulouse, the University College London, and the Universities of Aarhus, Amsterdam, and Lausanne. CE would like to thank the Swiss National Science Foundation for support (Grant Nr. 100018\_185417).

#### 498 Author Contributions

LF, RL, and CE designed the study. RL provided the distance data. LF analysed the data with feedback from CE and RL. LF wrote the article with input from CE.

#### <sup>501</sup> Research Transparency and Reproducibility

The data used in this study is publicly available at https://www.bfs.admin.ch/ . Distance data and code for data analysis will be made available after publication.

#### References

- Bell, A. M., Hankison, S. J. & Laskowski, K. L. (2009), 'The repeatability of behaviour: a meta-analysis', *Animal behaviour* **77**(4), 771–783.
- Brown, M., Henchoz, C. & Spycher, T. (2018), 'Culture and financial literacy: Evidence from a
- within-country language border', Journal of Economic Behavior & Organization 150, 62–85.
- Buhler, S., Nunes, J. M., Nicoloso, G., Tiercy, J.-M. & Sanchez-Mazas, A. (2012), 'The heteroge-
- neous HLA genetic makeup of the Swiss population', *PloS ONE* **7**(7), e41400.
- Cattaneo, M. D., Idrobo, N. & Titiunik, R. (2019), A practical introduction to regression
- discontinuity designs: Foundations, Cambridge University Press.
- <sup>513</sup> Chatelan, A., Beer-Borst, S., Randriamiharisoa, A., Pasquier, J., Blanco, J. M., Siegenthaler, S.,
- Paccaud, F., Slimani, N., Nicolas, G., Camenzind-Frey, E. et al. (2017), 'Major differences
- in diet across three linguistic regions of switzerland: results from the first national nutrition
- survey menuch', Nutrients 9(11), 1163.
- Etter, V., Herzen, J., Grossglauser, M. & Thiran, P. (2014), Mining democracy, in 'Proceedings
- of the second ACM conference on Online social networks', pp. 1–12.
- Eugster, B., Lalive, R., Steinhauer, A. & Zweimüller, J. (2011), 'The demand for social insurance:
- does culture matter?', The Economic Journal 121(556), F413–F448.
- Eugster, B., Lalive, R., Steinhauer, A. & Zweimüller, J. (2017), 'Culture, work attitudes, and
- job search: Evidence from the swiss language border', Journal of the European Economic
- Association 15(5), 1056-1100.
- Evershed, R. P., Davey Smith, G., Roffet-Salque, M., Timpson, A., Diekmann, Y., Lyon, M. S.,
- <sup>525</sup> Cramp, L. J., Casanova, E., Smyth, J., Whelton, H. L. et al. (2022), 'Dairying, diseases and
- the evolution of lactase persistence in europe', Nature 608(7922), 336–345.
- Faessler, L., Lalive, R. & Efferson, C. (2022), 'Heterogeneity in social learning'. Preregistration.
- 528 **URL:** doi.org/10.17605/OSF.IO/YBCAS
- Frankham, R., Ballou, S. E. J. D., Briscoe, D. A. & Ballou, J. D. (2002), Introduction to
- conservation genetics, Cambridge university press.

- Henrich, J. (2004), 'Cultural group selection, coevolutionary processes and large-scale cooperation',
- Journal of Economic Behavior & Organization 53(1), 3–35.
- Hrdy, S. B. (1999), Mother nature, Chatto & Windus London.
- Laland, K. N. (2008), 'Exploring gene-culture interactions: insights from handedness, sexual
- selection and niche-construction case studies', Philosophical Transactions of the Royal Society
- B: Biological Sciences **363**(1509), 3577–3589.
- Lamba, S. & Mace, R. (2011), 'Demography and ecology drive variation in cooperation across
- human populations', Proceedings of the National Academy of Sciences 108(35), 14426–14430.
- Lee, D. S. & Lemieux, T. (2010), 'Regression discontinuity designs in economics', *Journal of*economic literature **48**(2), 281–355.
- Mesoudi, A. & Danielson, P. (2008), 'Ethics, evolution and culture', *Theory in Biosciences*127(3), 229–240.
- OFS (2022a), The linguistic landscape in switzerland, Technical Report 2203-2200, Swiss Federal
  Statistical Office.
- OFS (2022b), Movers by nationality and distance moved, Technical Report je-f-09.03.06.02.10,
  Swiss Federal Statistical Office.
- Richerson, P., Baldini, R., Bell, A. V., Demps, K., Frost, K., Hillis, V., Mathew, S., Newton,
- E. K., Naar, N., Newson, L. et al. (2016), 'Cultural group selection plays an essential role
- in explaining human cooperation: A sketch of the evidence', Behavioral and Brain Sciences
- **39**, e30.
- Rochat, C., Eap, C. B., Bochud, M. & Chatelan, A. (2019), 'Caffeine consumption in switzerland:
- Results from the first national nutrition survey menuch', Nutrients 12(1), 28.
- Wormley, A., Kwon, J. Y., Barlev, M. & Varnum, M. E. (2022), 'Ecology explains a substantial amount of human cultural variation around the globe.'.